


Student eDeposit Guide

Instructions for Students to Submit Deposits to Salem State University for housing and enrollment.

1. Log in to Navigator (salemstate.edu) by selecting Navigator under logins



2. Enter your User ID and Password in the left navigation:

Login

Use your \$50 Login	to access Navigator
User ID:	
Password:	

3. Select Application Status under Quick Links



4. Click on the 'View More Details' link



5. Click the 'Pay Enrollment and/or Housing Deposit' link

Application Status More Details

Congratulations! You have been accepted to Salem State University as a freshman, dorm list student for the 2014 Fall semester in the Undeclared major. This acceptance requires that you maintain your academic standing. An official acceptance letter will be sent by mail. Please be sure to send a final copy of your transcript before the start of the semester. We look forward to welcoming you to campus!



6. Click the 'Make Payments Now'

Pay Enrollment and/or Housing Deposit

Welcome to the Salem State University community! Yound activate your enrollment for the semester to whin Additional information will be mailed to you.

- Pay Enrollment Deposit* \$250

Make Payment(s) Now

7. Click the OK button

INFORMATION ABOUT MAKING YOUR PAYMENT(S):
In order to submit your enrollment confirmation deposit and/or housing deposit, you will be linked to the financial services payment page.
If you are making both an enrollment deposit and a housing or waitlist housing deposit, please note that you will have to make both payments separately. In other words, you will have to go through the payment process twice, once for your enrollment deposit and once for your housing or waitlist housing deposit.

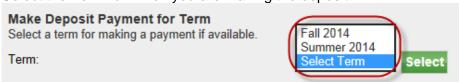
Please be sure to print your payment receipt at the conclusion of each deposit process.



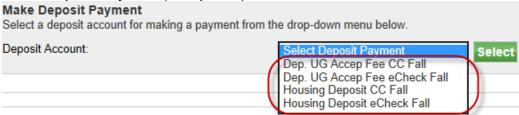
8. Click eDeposits in the top navigation



9. Select the Term for which you are making the deposit



10. Select Deposit Payment (Accept Fee)



Kev:

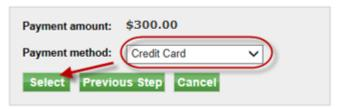
"Dep UG Accep Fee CC Fall" = Undergraduate Enrollment Deposit Paying with a Credit Card for Fall "Dep UG Accep Fee eCheck Fall" = Undergraduate Enrollment Deposit Paying with an Electronic Check for Fall

"Housing Deposit CC Fall" = Undergraduate Housing Deposit Paying with a Credit Card for Fall "Housing Deposit eCheck Fall" = Undergraduate Housing Deposit paying with an Electronic Check for Fall

11. Click the Continue button on the Summary of Accept Fee page



12. Select your payment method and confirm payment Select Payment Method



13. If making a housing deposit and an undergraduate acceptance fee deposit, make sure to check the 'Save this payment' box so you won't need to re-enter your payment details

Option to Save		
ave this payment method for future use		
Save payment method as: (e.g. My CreditCard)		
Continue Previous Ste	p Cancel	

14. If you made an acceptance fee deposit and want to make a housing deposit, repeat the steps above

Congratulations! You've made your deposit!